R1200 THRU R2000

HIGH VOLTAGE SILICON RECTIFIERS Reverse Voltage – 1200 to 2000 Volts Forward Current – 0.2 to 0.5 Ampere

DO-41

Features

- Low cost
- Low leakage
- Low forward voltage drop
- High current capability

Mechanical Data

- Case: Molded plastic, DO-41
- Mounting Position: Any
- Terminals: Axial leads, solderable per MIL-STD-202

Absolute Maximum Ratings and Characteristics

Ratings at 25[°]C ambient temperature unless otherwise specified. Single phase, half wave, 60 Hz. resistive or inductive load. For capacitive load, derate current by 20%.

•	*	Symbols	R1200	R1500	R1800	R2000	Units
Maximum recurrent peak reverse voltage		V _{RRM}	1200	1500	1800	2000	Volts
Maximum RMS voltage		V _{RMS}	840	1050	1260	1400	Volts
Maximum DC blocking voltage		V _{DC}	1200	1500	1800	2000	Volts
Maximum average forward rectified current at T_A = 55°C		Ι _Ο	500 200			mAmps	
Peak forward surge current, 8.3ms single half sine-wave superimposed on rated load(JEDEC method)		I _{FSM}	30			Amps	
Maximum instantaneous forward voltage at 0.5A/0.2A DC		V _F	2 3		Volts		
Maximum DC reverse current at rated DC blocking voltage	@T _A = 25°C		5 100			- µAmps	
	@T _A = 100°C	I _R					
Maximum full load reverse current average, Full cycle 0.375" (9.5 mm) lead length at T_L = 75 $^{\circ}$ C]	30			µAmps	
Typical junction capacitance (Note)		CJ	30			pF	
Operating and storage temperature range		T _J ,T _S	-55 to +150			°C	

Notes: Measured at 1MH_z and applied reverse voltage of 4volts.

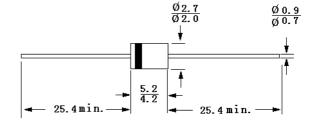


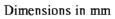




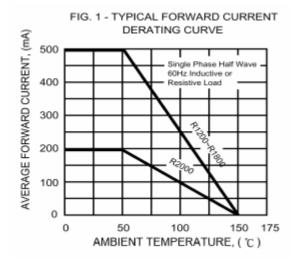


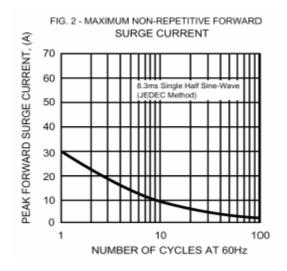
Dated : 30/03/2005 H

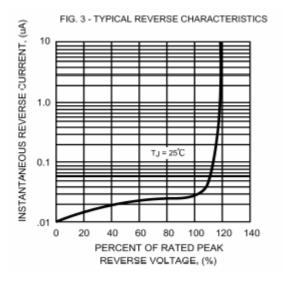




R1200 THRU R2000











ubsidiary of Semtech International Holdings Limited, acompany listed on the Hong Kong Stock Exchange, Stock Code: 724)







Dated : 30/03/2005 H