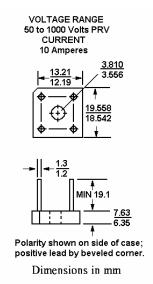
10A SINGLE-PHASE SILICON BRIDGE RECTIFIERS

Features

- Surge overload rating-200 amperes peak
- Low forward voltage drop
- Small size; simple installation
- Silver Plated Copper leads
- Mounting Position: Any
- Ceramic case



Absolute Maximum Ratings and Characteristics

Rating at 25°C ambient temperature unless otherwise specified. For capacitive load, derate current by 20%.

		BR1005	BR101	BR102	BR104	BR106	BR108	BR1010	Units
Maximum Recurrent Peak Reverse Voltage		50	100	200	400	600	800	1000	V
Maximum RMS Voltage		35	70	140	280	420	560	700	V
Maximum Average Forward Rectified Output Current at	$T_{C} = 50^{\circ}C$ $T_{C} = 100^{\circ}C^{*}$ $T_{A} = 50^{\circ}C^{**}$	C* 6			A A A				
Peak Forward Surge Current, 8.3ms single half sine-wave superimposed on rated load		200							Α
Maximum Forward Voltage Drop per element at 5A Peak		1.1							V
Maximum Reverse Current at Rated $T_A = 25$ °C		10							uA
DC Blocking Voltage per element $T_A = 100$ C		1							mA
Operating Temperature Range T _C		-55 to +125							оС
Storage Temperature Range T _A			-55 to +125						

Notes:

- Unit mounted on metal chassis
- Unit mounted on P.C. board





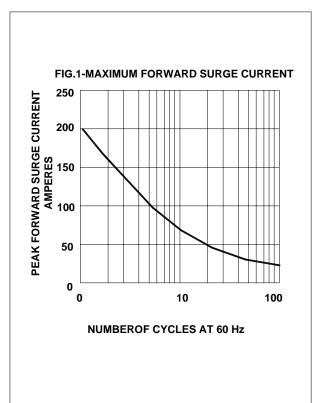


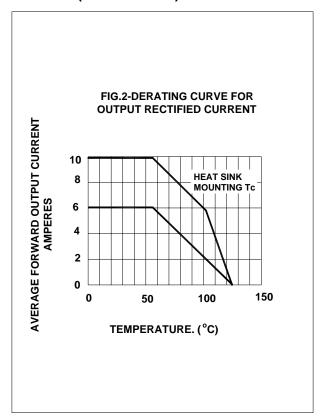


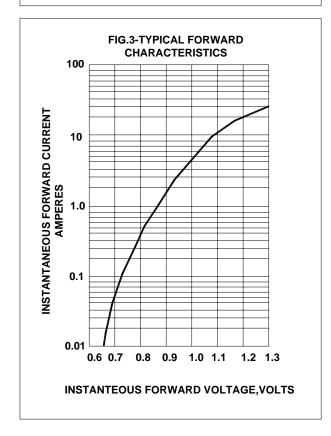


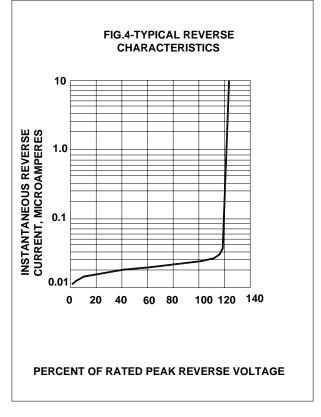
Dated: 11/11/2002

RATINGS AND CHARACTERISTIC CURVES (BR10 SERIES)











SEMTECH ELECTRONICS LTD.

ZERI

MOODY



